# THE EFFECT OF CONCEPTION OF INTERNET USAGE AND SMES' ACTIVITIES ON ORGANIZATIONAL PERFORMANCE AMONG TOURISM ENTERPRISES IN MALAYSIA

# Fatemeh Sharifonnasabia<sup>1</sup>, Ram Gopal Raj<sup>2</sup> and Mohd Zuhdi bin Marsukia<sup>3</sup>

1,3 Department of Science and Technology Studies, Faculty of Science University of Malaya Lembah Pantai, 50603 Kuala Lumpur, Malaysia

<sup>2</sup>Department of Artificial Intelligence, Faculty of Computer Science & Information Technology, University of Malaya, Lembah Pantai, 50603 Kuala Lumpur, Malaysia

Tel.: 603-79676317 Fax: 603-79579249

Email: fatemehsharifonnasabi24@gmail.com<sup>1</sup>, ramdr@um.edu.my<sup>2</sup>, mzuhdi@um.edu.my<sup>3</sup>

DOI: https://doi.org/10.22452/mjcs.vol31no3.4

#### **ABSTRACT**

Small and Medium Enterprises (SMEs) are the mainstays of economic development and advancement in numerous countries. SMEs add to monetary advancement in Malaysia by temperance of their utter numbers, expanded share of business and total national output. Innovation reception and Internet utilization development in Malaysian SMEs have enhanced the execution and primary concern of SMEs and information technology (IT) has turned out to be instrumental to the advancement and thriving of different areas. This study assesses the impact of view of Internet utilization, SMEs' action and size on authoritative execution in this industry. Seventy-seven, randomly-identified SME organizations with the tourism business were arbitrarily chosen from Kuala Lumpur and Selangor, Malaysia. The information was gathered by means of a self-administrated poll from tourism organizations in these two zones. The information was dissected in view of the Structural Equation Modeling (SEM) utilizing SMART-Partial Least Squares (PLS). The outcomes uncovered that the observation level of Internet utilization and SME movement surpassed the direct level. The SEM discoveries likewise demonstrated that the acknowledgment of Internet use had a huge, constructive outcome on tourism authoritative execution in Malaysia.

# Keyword: SME, Tourism, Internet adoption, Malaysia

# 1.0 INTRODUCTION

It is believed that Small Medium Enterprises (SMEs) are the backbone of advancement, business and financial development. Despite the fact that there is no single definition, SMEs are universally known to have an essential part in characterizing the nations' monetary execution [1]. In any case, SMEs are very mindful to go up against novel innovation [2], conceivably because they battle, with asset, the lack in contrast with extensive firms; henceforth, it might be sensible to acknowledge that it is impractical to sum up systems and asset distribution for grasping data innovation of expansive organizations to SMEs. Other than asset lack, organizations' culture, number of workers and association structure may likewise have an effect on or prompt to low levels of innovation acknowledgment by SMEs. All things being equal, SMEs ought to principally focus on creating Internet landing pages that make organization data available to all. Internet has been perceived as specialized instrument that empowers an association to support and change messages effortlessly to embrace interests of all people and conquer fears. In addition, each business needs an online presence to help its pay through online exercises that are done by means of Internet. SMEs can profit by online exercises to change their business. That is, they can comprehend the noteworthiness of the Internet for their development arrangement [3]. IT has been growingly considered as imperative element in enterprise and business writing, inferable from the Internet innovations' effects on SMEs [4, 5]. It can be credited to the way that Internet advancements are curiosities that empower SMEs' development [6].

The obsolete methods for business for mortar and block organizations are developing quickly, and tested by grasping the Internet, predominantly for online business [7]. The IT and Internet have enhanced overall learning dispersion by associating nations and building up a very much arranged worldwide economy [8]. It is demonstrated that few associations, especially SME organizations, are utilizing Internet progressively because of various focal points and openings given by Internet [9]. Additionally, this ceaseless and rising enthusiasm for Internet can be

ascribed to the mind-blowing development of Internet clients universally. Creating nations have indicated more noteworthy development rates than the created ones [10]. The worldwide economy is ceaselessly disposed toward higher incorporation, through advances in IT. Thus, contributing in the worldwide and territorial markets offers extreme open doors for small organizations [11, 12].

Essentially, Internet empowers better execution in business by both immediate and aberrant cost saving, including, however not constrained to, lower cost of info, bring down cost of work and higher efficiency [13]. It is confirmed that open doors given by Internet to developing markets are much more prominent due to simple access to data and cost proficiency. Many studies have investigated the benefits of Internet for SMEs, identifying with e-commerce. Internet is by all accounts, the most interesting alternative for SMEs when offering market insight. Through Internet, they can offer quick support and client administration; thus, recapitalize on their preference as a SME [14].

Upgrades in SME execution have been accounted for development goals, energy to advance and better exchange activities inferable from capabilities given by online businesses [15]. A portion of the fundamental focal points include quicker business, enhanced managerial process and client benefit, basic requesting process, more noteworthy correspondence with clients, enhanced intra-association correspondence, sharing affirmations around the association and accordingly make upper hand [16]. As a synopsis of observational and survey discoveries, there is hearty proof that there is a missing connection between the expanded SME execution and Internet appropriation. Thus, the point of this examination was to research the impression of tourism organizations in Malaysia towards receiving the Internet innovation and its association with hierarchical execution; hence, these two targets were tended to:

- To ascertain the impression of Internet use in organizational performance of tourism SMEs in Malaysia, and
- •To examine the relationship between SME attributes (structure and pay) and organizational execution of tourism SMEs in Malaysia.

#### 2.0 LITERATURE REVIEW

The rule for SME organizations to receive Internet is not exempted in the tourism business. Comprehensively, travel and tourism are a perceiving fragment of economy as they extensively add to the internal fiscal change and advancement, and the tourism business is viewed as a standout amongst the most vital SME parts. Imaginative headway and tourism have been going as one for an impressive time span [17-19]. The advancement of the Internet in the late 1990s has drastically changed the methods for business operations and strategic practices in the tourism business.

Tourism as a planetary industry and as the best supplier of work on the planet, it brags a more vital show of heterogeneous accomplices than various distinctive business wanders [20]. In Malaysia, the higher quantities of Internet customers exhibit the high care to IT data. In 2011, the quantity of enrolled Internet customers in Malaysia totaled 17.7 million. The Malaysian SME associations are creating thorough advancement through Internet use, considering the rate of improvements experienced in one year [21]. Malaysia is expected to draw more than 36 million voyagers every year by 2020 [22]. As shown by the Malaysian Tourism Joint effort and Relocation division, the total number of guests in the country in 2012 totaled 25,032,708 from 46 countries, while it was 24,714,324 in 2011 from similar countries. In addition, access to appropriations, practical learning and business segment information are normal bars among the SMEs in the East Asian countries. This is a major development in one year inferable from the ascent of innovation appropriation and Internet use in the Malaysian SME organizations, which have expanded their execution and financial matters. Access to fund, connected science, able HR and market data are normal deterrents among the SMEs in the East Asian nations [23].

In Malaysia, the need to get to fund, the restricted reception of innovation, absence of skilled HR, contenders with multinational inlet windows and globalization are the key snags to market extension for SMEs [24]. Be that as it may, it is not clear regardless of whether this is valid for little and medium-sized tourism organizations. Most studies on the Internet adoption have been led in cutting edge economies [7]. Business exchanges by means of the Internet (internet business and e-business) are still uncommon among the SMEs in Malaysia [25] due to little information and communications technology (ICT) utilization [26]. In Malaysia, a rate of factors that speak to a constraint to market improvement and progression of SMEs joins the nonattendance of powerful subsidizing/credit, lack of getting a handle on development, nonappearance of fit and instructed HR, competition with multinational delta

windows and globalization [25, 27]. By and by, it is not definitive whether these are correlated to small and medium-sized organizations in tourism industry.

In spite of the fact that there are various investigates on the Internet reception by organizations in the most recent couple of years, there is still a scarcity of this sort of research in some nations like Malaysia [28]. Essentially, most studies on the Internet adoption have been, for the most part, directed in advanced economies and business dealings. E-commerce and e-business are still exceptionally extraordinary among SMEs in Malaysia [29]; mostly commit minute noticeable quality on the utilization of ICT [26]. Regardless, SMEs in Malaysia just contain 14% of the total SME establishments of the country [21]. This exhibits the level of care and planning to grasp ICT is still low among the Malaysian SMEs. Table 1 indicates Internet reception in Tourism Small and Medium Undertakings in various nations.

Table 1: Internet adoption in Tourism Small and Medium Enterprises in some countries

Ref.	Objective	Method of data collection	Problem statement	Major variables	Major findings
[30]	Explore the impact of the Internet on travel agencies	Questionnai re survey	Very limited studies investigate both negative and positive impact of the Internet in the context of Hong Kong	Internet usage and effectiveness of the Internet	Travel agencies have positive attitudes towards Internet applications, potential threats have not affected the industry, and significant relationships exist between age, size and some Internet attributes
[31]	Investigate factors behind the poor Internet adoption among travel agencies in Malaysia; identify the slow pace of Internet permeation into travel agencies	Online questionnai re, print questionnai re, and interview	Slow pace of Internet adoption by travel agencies	Internet usage, perception towards e- commerce, and Internet-based technology	Malaysian travel agencies are positive towards electronic business. Internet usage among travel agencies is in the early stages, and adopting the practice of e- business is low among agencies
[32]	Study the attitude and usage of Internet technology among tourism agents	Online questionnai re survey	Very few studies investigate the state of Internet usage, attitude towards using the Internet, perception of Internet marketing and maturity of web sites	Internet marketing, web sites, Internet applications	Facilitate global marketing and improvement of online services. Relatively small numbers of transactions are done through the Internet. Web pages are merely used for disseminating static information
[33]	Investigate the impact of e-commerce usage on the performance	Questionnai re survey	Involvement of tourism industries in e-commerce in Malaysia is still in its formative	Organizational context, technology competence and environmental context	The relationship between Internet marketing usage and business profitability issignificantly

	of businesses	<u> </u>	stages		moderated by the
	in the tourism industry		stages		moderated by the number of years of experience in using Internet for marketing purposes
[34]	Address the limitations of Internet diffusion studies	Evaluation of websites and emails	Explore the limitations of univariate analysis	Hotel star rating, affiliation and size, and internet adoption	There is a positive relationship between affiliation and Internet adoption. Size has insignificant relationship with Internet adoption
[35]	Investigate marketing information systems in tourism SMEs	Questionnai re survey	Tourism SMEs in the Arab region are reluctant to adopt Internet technology	Internet usage	Tourism SMEs utilize informal marketing systems that concentrate on immediate data at the expense of external data
[36]	Explore the major influential factors that determine Internet usage for travel and tourism	Survey data from the Institute of Tourism Studies, Spain	Internet penetration in Spain is low compared to other European countries	Internet usage	ICT penetration determines the use of Internet services
[37]	Analyze the views of adopters and non-adopters of electronic commerce	Questionnai re survey	Lack of account of the factors influencing the adoption of e- commerce by travel agencies	Government policy, legal regulation, centralization, formalization, compatibility, relative advantage, relative risk, IT security, IT cost, marketing competition, supply, and drive. Vertical coordination and top manager's sense	The study indicated that 80% of the sampled travel agencies adopted ecommerce. Adopters and non-adopters have different views on the compatibility of adopting technology, organization centralization, organization scale, and correctness of website transmission
[38]	Understand and capture the progress of innovation in the tourism industry	Collected data from tourism awards database	Tourism sector system innovation and production are changing in a complex form, which makes evaluating innovative events problematic	Knowledge bases and technologies, actors and networks, and innovative intensity	Internal and external factors have an impact on the adoption of e- marketing among small Egyptian tourism organizations
[39]	Analyzed factors affecting the adoption of electronic	Questionnai re survey	Need to understand the factors that influence e-	Owner skills and support; organizational culture, resources and size; cost, ease of use, relative advantage, and	Technology competence, firm size, firm scope, web technology investment, pressure

		I			:
	marketing		marketing adoption	compatibility	intensity, and back- end usage have
	among tourism		adoption		significant influence
	organizations				•
	organizations			Dalatina a Irranta aa	on e-commerce usage
[40]	Investigate the view of web marketing business adopters and non-adopters among tourism agencies	Questionnai re survey, Roger's diffusion of innovation theory	Measure web adoption as continuum not dichotomous	Relative advantage, compatibility, perceived risk, marketing capability, employee IT knowledge, organization learning, marketing orientation, top management support, attitude towards change, and response to risk	Innovation attributes are not drivers in the study of firm adoption of web marketing, but the resources of a firm affect decisions to adopt web marketing. Adoption depends on different factors
[41]	Investigates Internet adoption in TAs across the United Arab Emirates (UAE)	Research is based on a questionnai res survey	Internet usage is at an advanced stage among TAs in the UAE	Internet adoption in travel agents across the United Arab Emirates	Finding is that TAs in the UAE appear to be at least aware of the necessity to adopt Internet to a certain extent
[42]	To investigate the perceived barriers to e-commerce adoption in Egyptian travel agents	This study, using structural equation modelling with a sample of 411 travel agents	Perceived barriers to E- commerce adoption In SMEs in developing countries	e-commerce barriers, small and medium-sized enterprises, SMEs, tra vel agents, developing countries, Egypt, perce ived barriers, e- commerce adoption, electronic commerce, structural equation modelling, SEM, techn ology attributes, resource limitations	The research findings reveal that technology attributes and resource limitations are the most perceived barriers from managers' viewpoint

Along these lines, most of the previous literature reviews (Table 1) on central point affecting the Internet adoption in the tourism segment utilized rates, which restrict the investigation of criticalness contrasts among the compelling variables. From the perspective of the tourism, exceptionally restricted studies have investigated the contrasts amongst negative and positive discernments with respect to the effect of Internet reception, particularly with regards to Malaysia. With the potential for fast development in the Malaysia's tourism area, so far extremely constrained writing has researched the speculation benefits prior and then afterward Internet appropriation from the point of view of tourism organizations. This hole is additionally noted with regards to Malaysian tourism organizations. With the possibility of remarkable development in the tourism segment of Malaysia, there is a need to explore arrangements of extending Internet offices to adapt to this foreseen development.

# 3.0 RESEARCH METHODOLOGY

In this survey study, a questionnaire form was utilized as the information accumulation tool to produce a diagram of Internet use in the travel agents around Malaysia. The outline of the organized survey took after the past writing. Information was gathered from the SMEs crosswise over Malaysian tourism businesses that were effectively embracing Internet. The free factors were the impression of Internet adoption and the SMEs' circumstance and

exercises, while the needy variable was the hierarchical execution advancement. Selections of Internet have gotten impressive enthusiasm from industry bunches arrangement creators, and researchers. Broad examination of the hypothetical system of the study uncovered the benefits of the accompanying hypothetical models to look at the level of internet adoption: the Theory of Planned Behavior (TPB) [43] and the Technology Acceptance Model (TAM) [44].

## 3.1 Theory of Planned Behavior (PBC)

The hypothesis of Planned Behavior [43] is an expansion for the hypothesis of Theory of Reasoned Action (TRA) and was built up for overcoming on TRA confinement. Hypothesis of Planned Behavior involves demeanor, subjective standard and Perceived Behavioral Control (PBC) (Ajzen, 1985, 1991). Hypothesis of arranged conduct model is shown in Fig. 1. As per the hypothesis, state of mind towards conduct, subjective standards, and perceived behavioral control, together affect behavior.

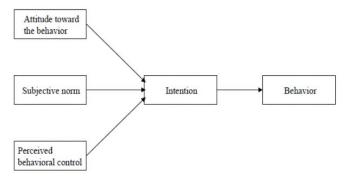


Fig. 1: Theory of planned behavior (Ajzen, 1991)

## 3.2 Technology Acceptance Model (TAM)

This model is a data frameworks hypothesis that displays how clients acknowledge and utilize an innovation as shown in Fig. 2. The model recommends that when clients are given another innovation, various variables affect their choice about how and when they will utilize the innovation. TAM is a model of client acknowledgment of data frameworks innovation in view of the hypothesis of contemplated activity, and since this examination concentrated on Internet use among SMEs; therefore, a part of the last structure outlined by model.

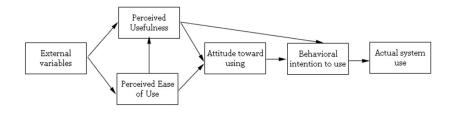


Fig. 2: Technology acceptance model (TAM), Davis (1986)

The institutional hypothesis has likewise been utilized broadly in firm-level studies. A few studies clarified that no single unitary hypothesis can clarify all parts of development acknowledgment [45, 46]. Thus, most research is on the appropriation of adoption of Internet on single or consolidated utilization of the selection models. The incorporated model created in this study was then observationally assessed inside the Malaysian Tourism Industry through a quantitative study ponder. A portion of the utilized hypothetical elements to assess the impacts of Internet adoption is sketched out in Table 2.

Research constructs	Definition		
Perceived Usefulness	The extent to which a supervisor accepts that utilizing web would		
	upgrade his or her occupation execution		
Perceived Ease of Use	The extent to which a supervisor accepts that utilizing the web would be	[44]	
	free of exertion		
Subjective Norm	Speaks to the extent to which a chief sees that essential others accept he		
	or she ought to utilize the web		
Attitude	Decision maker's positive or negative feelings about internet adoption		
Intention	Intention Decision maker's readiness to adopt the internet		
Image	The extent to which internet adoption is perceived to enhance one's		
	image or status in one's social system		
Facilitating conditions	The extent to which a leader accepts that the assets obliged exists to		
	bolster utilization of the web		
Perceived risk	Perceived risk Instability that the leaders face when they can't anticipate the outcomes		
	of their choice		

Table 2: Some of the theoretical factors used to examine the impact level of Internet adoption

The study trial was chosen based on the variability and homogeneity in the whole populace and included all the SMEs (n = 77) situated in Selangor and Kuala Lumpur territories. Random technique was utilized for the examination. The proposed think about structure is introduced in Fig. 3. There are three phases in this propose structure which include two independent variables and one dependent variable. The first independent variable is impression of internet usage that includes eight sub measurements which are utilized for measurement of the effect level of Internet appropriation, (Perceived Usefulness, Perceived Ease of Use, Subjective Norm, Attitude, Intention, Image, Facilitating conditions, Perceived Risk). The second independent variable is SMEs attributes (Income, Size, and Business Structure). Each one of these parts has impact on measuring the aftereffect of ward segment which is hierarchical execution.

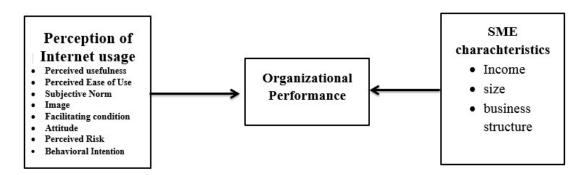


Fig. 3: The Proposed Framework of this study based on TAM & PBC

#### 3.3 Instruments

The questionnaire of this study comprised of three sections: section one, which requested that the respondents answer eight general scale questions created by Narver and Slater (1990); section two, which looked to catch the impression of respondents towards Internet appropriation by 16 inquiries from the TAM [44] and TPB [43]; section three, which included data about the real Internet use in SMEs. Every one of the inquiries in the initial three sections of the poll were surveyed utilizing a five-point Likert scale with end focuses portrayed by 'firmly deviate' =1 and 'Unequivocally concur' = 5. In conclusion, an extra part was a pilot testing directed at the poll's perception and taking out potential issues, keeping in mind the end goal of the survey. The survey content legitimacy was confirmed by specialists in the exploration zone. Cronbach's alpha coefficient was utilized to test the dependability

of the poll scales [51]. Thus, a few inquiries were enhanced and a couple of proclamations were made more appropriate to the Malaysian circumstance.

The pilot testing of the instrument was led on 16 tourism organizations to quantify the instrument reliability. The reliability coefficients for various areas of the survey were computed in the pilot study. Accordingly, in light of the reliability alpha, those factors with qualities more noteworthy than the standard of 0.70 were viewed as solid. Cronbach's Alpha Estimation of the Instruments of the pilot test is shown in Table 3.

Number of Cronbach's Alpha Dimension Items (n=30)(Pilot study) Perceived Usefulness 6 0.88 Perceived Ease of Use 5 0.89 Subjective Norm 2 0.68 3 Image 0.81 3 **Facilitating Condition** 0.88 4 Attitude 0.863 Perceived Risk 0.88 3 Behavioral Intention 0.92 Organizational Performance 7 0.83 Perception 10 0.78 Internet Usage 16 0.9 62 Total 0.72

Table 3: Cronbach's Alpha Value of the Instruments

# 3.4 Data Collection and sampling

The information is gathered from tourism organizations in Malaysia. As per [52], 197 tourism SMEs organizations are enlisted in Malaysia and they are for the most part situated in Kuala Lumpur (73 tourism organizations) and Selangor (64 tourism organizations), making a sum of 137 tourism organizations contrasted with different regions (8 in Terengganu, and 7 in Sabah). Along these lines, Kuala Lumpur and Selangor are chosen as our study zones and 100 questionnaires were sent for review through stratified random testing. An aggregate of 82 questionnaires were returned where 77 were usable for data analysis purpose.

To guarantee that there is no Normal Strategy Predisposition in the questionnaires, we played out Cronbach's Alpha test. These organizations are enlisted with the SME Enterprise Malaysia, which is a foundation for the advancement and direction of the Malaysian SMEs. The organization database does not give sites and email locations of the enlisted tourism organizations; consequently, we hunt down the individual sites and messages in Google and Yahoo by entering in their names. The objective members were staff with senior positions in the association, for example, CEO, supervisors, managing directors, executive and head of IT, since they were required to have wide information on the organization's operations by experience. The surveys were circulated as printed copy and online for three months in April 2014.

For the statistical data analysis, the gathered information was coded into SPSS 21. Graphic insights, including recurrence, mean and standard deviation were utilized to investigate the level and conveyance of research factors. Confirmatory Factor Analysis [53] (CFA) was utilized to assess the legitimacy (concurrent and discriminant [54]) of the poll. To answer the examination questions, Structural Equation Modeling (SEM) was connected utilizing SmartPLS [55].

#### 4.0 RESULTS AND DISCUSSION

The contributors in this study were from various backgrounds. The respondents' attributes are exhibited in Table 4. The outcomes demonstrate that 51.9% of the respondents were males and 48.1% were females. In light of frequency analysis, Malay race had the most astounding recurrence with 39%, trailed by Chinese (35.1%). Concerning the respondents' educational level, the most elevated recurrence (66.2%) had a place with the Diploma holders, trailed by degree (24.7%). These outcomes additionally uncovered that 67.5% of the respondents utilized IT as a part of their employment or organization.

Variable		n	%
Gender	Male	40	51.9
	Female	37	48.1
Race	Malay	30	39
	Chinese	27	35.1
Race	Indian	8	10.3
	Other	12	15.6
Education	Diploma	51	66.2
	Bachelor BS/BA	19	24.7
	Master/MBA/MS	4	5.2
	Doctorate	2	2.6
	Others	1	1.3
Haina IT	Yes	52	67.5
Using IT	No	25	32.5

Table 4: Frequency distribution of respondents' background and characteristic

### 4.1 SME Characteristics

A few inquiries were intended to assess the qualities of SEMs, for example, accessibility, wage, number of staff, sorts of activities and sorts of tours managed by these organizations. As per the outcomes, in 2014, 35.1% of the organizations were found near a train station, while 33.8% were almost near to parking lots. Assessing the level of wage demonstrated that most organizations had salary of more than RM 50,000 (41.6%), trailed by organizations with wage between RM 10,000 and 20,000 (35.1%). Most SMEs were in business for less than five years (29.9%) and just 27.3% were dynamic for over 15 years. Just 30 organizations (39%) had no less than one branch and 61% had no branches in different spots. The most essential activities among these SMEs were tours (72.7%), trailed by transportation (20.8%). Assessing the kind of tours among the SMEs demonstrated that cultural (53.2%) and Edutourism (15.6%) had the most astounding frequencies (Table 5).

Table 5: Frequency distribution of the SME characteristics

Characteristics			n
My Company near to	Metro	35.1	27
	Highway	9.1	7
	Buss-Station	6.5	5
	Taxi-Station	13	10
	Parking Space	33.8	26
Company income	> RM 10000	23.4	18
	RM 10001-20000	35.1	27
	< RM 50000	41.6	32
Age of business	Less than 5 years	29.9	23
	6 to 10 years	23.4	18
	11 to 15 years	19.5	15
	more than 15 years	27.3	21
Do you have any other branch of your	Yes	39	30
company?	No	61	47
Activities	Resturant and food	2.6	2
	Tour and tourism	72.7	56
	Accomodation	3.9	3
	Transport	20.8	16
Types of tourism	Medical tourism	6.5	5
	Edu-tourism	15.6	12
	Sport tourism	6.5	5
	Ecotourism	13	10
	Cultural tourism	53.2	41
	Adventure tourism	5.2	4
Number of employees			SD
rumber of employees		12.4	15.02

# 4.2 Measurement Model

The measurement model is vital as it tests the reliability of the observed variables employed to gauge the idle factors. An estimation model that offers a poor fit to the information recommends that at any rate, a portion of the indicator variables are untrustworthy, and prevents the researcher from dissecting the structural model.

Tables 6 displays the measurement model from the yield of SmartPLS. The values acquired from the outer loading show the variable stacking for every pointer. Individual thing's unwavering quality can be surveyed by assessing the individual item loading with qualities more prominent than 0.7, which demonstrates adequate reliability or correlation for each construct [56, 57]. However, [58, 59] further recommended the acceptable factor loading (outer loading) to be 0.4 for the example size of at least 200. The new created sizes of 0.50 or higher ought to be held in the estimation show. Consequently, the external loading beneath 0.50 ought to be expelled from the estimation models as a result of less commitment towards these elements. The aftereffects of corroborative component examination additionally showed that every one of the things identified with the view of Internet utilization essentially added to the related sub measurement with a stacking element estimation of higher than 0.5 for every one of the things (Table 6). Composite Reliability [60] (CR) bigger than 0.7 is adequate; in this manner, the CR taking after the change of unwavering quality of the survey was conceivable by means of evacuating the announcements that expanded

blunder. In this study, the CR was from 0.883 to 0.961. Likewise, the AVE (Average Variance) was over 0.5 (Table 6). The AVE for every development was more than each of the squared connection between the construct. Along these lines, the outcomes demonstrate that AVE and CR were worthy for development of this study.

Table 6: Convergent validity results and Outer Loading for based on Measurement model

variable	Item	Outer Loading	AVE	Composite Reliability	Cronbach's Alpha
	ATT1	0.75	0.725	0.913	0.871
Attitude	ATT2	0.93			
Attitude	ATT3	0.93			
	ATT4	0.84			
Behavioral	BEH.IN1	0.95	0.891	0.961	0.939
Intention	BEH.IN2	0.93			
Intention	BEH.IN3	0.95			
Desilianai es	FACIL1	0.87	0.856	0.947	0.916
Facilitating condition	FACIL2	0.95			
Condition	FACIL3	0.93			
Image	IMG1	0.90	0.715	0.883	0.801
	IMG2	0.89			
	IMG3	0.83			
	P.E.USE1	0.89	0.724	0.929	0.904
D . 15	P.E.USE2	0.90			
Perceived Ease of Use	P.E.USE3	0.92			
of Use	P.E.USE4	0.94			
	P.E.USE5	0.83			
	P.RISK1	0.92	0.875	0.954	0.929
Perceived Risk	P.RISK2	0.95			
	P.RISK3	0.93			
	P.USE1	0.90	0.756	0.949	0.935
	P.USE2	0.92			
Perceived	P.USE3	0.81			
Usefulness	P.USE4	0.82			
	P.USE5	0.88			
	P.USE6	0.85			
Subjective	SN1	0.96	0.901	0.948	0.890
Norm	SN2	0.97			
	PERF1	0.75	0.660	0.930	0.910
	PERF2	0.89			
	PERF3	0.86			
	PERF4	0.85			
Organizational	PERF5	0.84			
Performance	PERF6	0.87			
	PERF7	0.58			
	PERF1	0.75			
	PERF2	0.89			

1=Attitude, 2=Behavioral Intention, 3=Facilitating condition, 4=Image,

Discriminant validity can be tested by the AVE for each construct against the squared correlations (shared variance) between one construct and all other constructs in the model. A construct will have adequate discriminant validity if its AVE exceeds the squared correlation among the constructs [61, 62]. Based on Table 7, the AVE for each

<sup>5=</sup>Perceived usefulness, 6=Perceived Ease of Use.7=Perceived Risk,

<sup>8=</sup>Subjective Norm, PERF=Organizational Performance

construct was more than each of the squared correlation between the constructs; therefore, the discriminant validity was adequate for all of the constructs.

2 3 5 6 7 8 9 1. Attitude 0.852 2. Behavioral Intention 0.802 0.944 0.800 0.657 3. Facilitating condition 0.925 4. Image 0.827 0.794 0.761 0.845 0.794 0.719 5. Perceived usefulness 0.678 0.671 0.870 6. Organizational Performance 0.520 0.437 0.453 0.493 0.592 0.812 7. Perceived Ease of Use 0.762 0.658 0.631 0.745 0.878 0.619 0.851 0.505 0.591 0.505 0.329 8. Perceived Risk 0.462 0.417 0.459 0.935 9. Subjective Norm 0.576 0.478 0.449 0.662 0.497 0.699 0.320 0.619 0.949

Table 7: The Results of Discriminant Validity

## 4.3 Path Analysis

SMART-Partial Least Squares (PLS) was applied to answer the research questions and evaluate the effect of all the independent variables, including the perception of Internet usage, and SMEs' activities on organizational performance.

In the path analysis, the research questions were addressed:

- Does perception of Internet usage have significant effect on organizational performance of tourism SMEs in Malaysia?
- Do SME characteristics (structure and income) have significant effects on organizational performance on tourism SMEs in Malaysia?

Fig. 4 shows the path model between two constructs (independent variables) including perception of Internet usage (including attitude, behavioral intention, facilitating condition, image, perceived usefulness, perceived ease of use, perceived risk and subjective norm) and SME activities (including number of employee, age of business and income) and organizational performance as dependent variable. The path model includes the outer loading values for inner model (the effect of indicator on each latent variable) which was explained in measurement model section and regression coefficients (effect of perception of Internet usage and SME activities on organizational performance). The results of bootstrapping method in Table 8 showed that all indicators had a significant contribution on latent variables.

To answer the research question, two structural relationships were investigated using bootstrapping method. In this model, both IVs showed a significant and positive relationship with DV, meaning that companies with higher levels of perception of Internet usage as well as higher activity will achieve higher levels of organizational performance.

The effect of perception of Internet usage on organizational performance (B = 0. 494, P < 0.05) was significant and positive. The SME activity also had a significant, positive effect on the organizational performance (B = 0.293, P < 0.05) but it was less than perception of Internet usage.

Table 8: Test of the total effects of independent variables on dependent variable using bootstrapping

Path	β	SD	SE	T-statistics	P value
Perception -> Performance	0.494	0.055	0.055	8.964	< 0.001
SME -> Performance	0.293	0.042	0.042	7.017	< 0.001

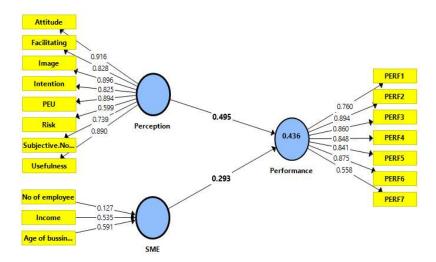


Fig. 4: Path model of factors with effect on organizational performance

The first essential criterion for judging the path model is determination coefficient (R2). The R2 value of the dependent construct measures the total variance explained in DV through independent variables [63]. The R2 coefficient for this model was 0.436, which indicated that the both perception of Internet usage and SME activity were able to explain 43.6 of the variability in the SMEs' organizational performance. Contrary to other confirmative SEM models, explorative PLS models do not have such indicators to assess the overall model's goodness of fit. The criterion of global fitness (GoF) was calculated. The GoF is a geometric average of all communalities and R2 in the model. The GoF is an index that can be used to validate models with PLS.

GoF= 
$$\sqrt{\text{((Communality)}^*R^2)} = 0.522$$

A GoF value higher than 0.5 shows that the set of structural equations is well-defined and valid, and offering a good representation of the dataset. GoF of the current model was 0.522, which corresponds to 52% of the reachable fitness.

# 4.4 Limitations

Certain constraints of this review ought to be recognized. In any case, the case assurance may limit the ability to sum up the discoveries to the general population. Next, notwithstanding the way that the choices for each request were made in light of the past reviews, not all the possible choices may have been joined. Additionally, exhibiting the once-over of potential responses to the respondents may have brought about inclinations in their responses. Additionally, self-reports were used to evaluate Internet apportionment, which may have brought about self-delivered authenticity and extended causal linkages (Todd and Taylor, 1995). Fluctuation in real use (around 40.5%) insinuates that the model may have disregarded a few variables. Finally, variance in authentic use (around 40.5%) prescribes that the model may have disregarded a couple of segments.

#### 4.5 Future Research

In this area, a couple of suggestions for future examination are passed on. Future research could develop this review through across replication over unmistakable cases and over an extent of assorted IT advancements. The acknowledged investigation framework proposed in this review can then serve as commence for hypothesis definition for future research. The review on Internet reception of Malaysian SMEs can be extended to various associations. A longitudinal review would give more undeniable confirmation to the method, through which feelings, attitudes, benchmarks and desires are formed. Prompt investigation on the TAM ought to address the part

of various determinants of reception/utilization conduct. It is proposed to use more elucidate models, joining additional antecedent that considers past points and behavioral control.

#### 5.0 CONCLUSION

This study investigated the Internet attribution by the tourism SMEs in Malaysia (Kuala Lumpur and Selangor), with concentrate on the Internet adoption and utilization, observations on the essentials of Internet on business execution, the statistic characteristics of individuals in the tourism business and the levels of ICT utilization. The exploration was done utilizing a hypothetical structure in light of the past writing. Every one of the ways was tried for the importance, utilizing the bootstrap re-inspecting. The consequences of the structural path investigation of the exploration display bolster the examination questions. Accordingly, this intercession examination, utilizing PLS, means the intervening part of Internet utilization and selection in the connection between the impressions of Internet use, SME exercises and wage. The ICT discernment among the tourism SMEs in Malaysia can be upgraded by the immensely great position of the Internet in the execution and improvement of organizations and simultaneously, the progression of the Malaysia tourism industry. The accompanying conclusions can be drawn:

- The majority of SMEs have not advanced to a state, where the perception of Internet use is regarded as important.
- Web utilization and adoption among the tourism SMEs in Malaysia is higher than moderate.
- Internet perception, SME activities and size of the SME have significant, positive effects on Internet usage and adoption.
- Internet perception and SME activities can significantly improve the organizational performance of the SMEs.

The motivation behind this study was to build up an Internet adoption decision model for the Malaysian Tourism SMEs with the assistance of fundamental behavioral speculations. The elements affecting the Internet reception choice and selection, nonstop utilization of web- were distinguished among small and medium enterprise from the viewpoint of the Malaysian Tourism chiefs. The general results uncovered that the Technology Acceptance Model (TAM) gives a decent comprehension of these variables. A few elements from the audit were added to the primary TAM model. As per consequences of this examination, perceived attitude of Internet adoption plays the most important role in modifying the Internet adoption decision. Also, the findings show that perceived usefulness and perceived ease of use are the main reasons of a positive attitude of managers towards Internet adoption. The important antecedents of perceived usefulness are the perceived ease of use, facilitating conditions (financial and technological resources) and subjective norm, respectively. Likewise, perceived risk had negative effect on the perceived usefulness towards internet adoption. Furthermore, facilitating conditions and image are other factors with important effect on behavioral intention towards Internet adoption.

The outcomes demonstrate that facilitating conditions and perceived image are important antecedents of actual usage behavior. Attitude on Internet adoption decision as well as the findings revealed that decision makers receive some pressure from social factors to adopt Internet in order to make their enterprises more prestigious. Also, the other important factors in actual usage are perceived usefulness and behavioral intention. Eventually, regarding the exploration inquiry, factors influencing Internet adoption among the Malaysian Tourism Industries were identified by the theory of acceptance model. These are the subjective norm, perceived risk, facilitating conditions, image, attitude, perceived usefulness and perceived ease of use. Finally, these components were added to the TAM as an improved TAM model for Internet adoption among the Malaysian small and medium enterprises.

#### REFERENCES

- [1] H. P. Suriyapperuma, M. S. A. Yajid and A. Kkhatibi, "The Impact of Business Networking and Internet Adoption on SME performance in Sri Lanka", *European Journal of Business and Management*, 2015, Vol. 7, No. 17, pp. 236-245.
- [2] M. I. Dahnil, K. M. Marzuki, J. Langgat and N. F. Fabeil, "Factors Influencing SMEs Adoption of Social Media Marketing", Procedia-Social and Behavioral Sciences, Vol. 148, 2014, pp. 119-126.
- [3] T. Ramayah, S. L. Niu, S. K. Taghizadeh and S. A. Rahman, "Factors influencing SMEs website continuance intention in Malaysia", *Telematics and Informatics*, Vol. 33, No. 1, 2016, pp. 150-164.
- [4] S. Kurnia, J. Choudrie, R. M. Mahbubur and B. Ahzougool, "E-commerce technology adoption: A Malaysian grocery SME retail sector study", *Journal of Business Research*, Vol. 68, No. 9, 2015, pp. 1906-1918.
- [5] J. W. Peltier, Y. Zhao and J. A. Schibrowsky, "Technology adoption by small businesses: An exploratory study of the interrelationships of owner and environmental factors", International Small Business Journal, Vol. 30, No. 4, 2012, pp. 406–431.
- [6] S. E. Grandón, S. A. Nasco and P. P. Mykytyn Jr., "Comparing theories to explain e-commerce adoption", Journal of Business Research, Vol. 64, No. 3, 2011, pp. 292–298.
- [7] K. S. Tan, "Internet-based ICT adoption among SMEs: Demographic versus benefits, barriers, and adoption intention", Journal of enterprise information management, Vol. 23, No. 1, 2010. pp. 27-55.
- [8] J. L. Gibbs and K. L. Kraemer, "A cross-country investigation of the determinants of scope of e-commerce use: an institutional approach", *Electronic Markets*, Vol. 14, No. 2, 2004, pp. 124-137.
- [9] Financing SMEs and Entrepreneurs 2015: An OECD Scoreboard, Organisation for Economic Co-operation and Development, http://ifuturo.org/documentacion/Financing%20SMES%202015.pdf, 2015.
- [10] ICT Facts and Figures 2015 ITU, ICT Data and Statistics Division, https://www.itu.int/en/ITU-D/Statistics/Documents/facts/ICTFactsFigures2015.pdf, 2015.
- [11] H. Ongori and S. O. Migiro, "Information and communication technologies adoption in SMEs: literature review", *Journal of Chinese Entrepreneurship*, Vol. 2, No. 1, 2010, pp. 93-104.
- [12] S. M. Mutula and P. van Brakel, "E-readiness of SMEs in the ICT sector in Botswana with respect to information access", *The electronic library*, Vol. 24, No. 3, 2006, pp. 402-417.
- [13] S. Wolf and S. Chowdhury, "Use of ICTs and the economic performance of SMEs in East Africa", WIDER Discussion Papers//World Institute for Development Economics (UNU-WIDER), 2003.
- [14] C. Hill, "International business: Competing in the global market place", Strategic Direction, Vol. 24, No. 9, 2008.
- [15] D. Pickernell, P. Jones, G. Packham, B. Thomas, G. White and R. Willis, "E-commerce trading activity and the SME sector: an FSB perspective", *Journal of Small Business and Enterprise Development*, Vol. 20, No. 4, 2013, pp. 866-888.
- [16] L. Piris, G. Fitzgerald and A. Serrano, "Strategic motivators and expected benefits from e-commerce in traditional organisations", *International Journal of Information Management*, Vol. 24, No. 6, 2004, pp. 489-506.
- [17] S. Poon and C. Jevons, "Internet-enabled international marketing: A small business network perspective", *Journal of Marketing Management*, Vol. 13, No. 1-3, 1997, pp. 29-41.
- [18] J. Torrent-Sellens, P. Ficapal-Cusi, J. Boada-Grauet and A. Vigil-Colet, "Information and communication

- technology, co-innovation, and perceived productivity in tourism small and medium enterprises: an exploratory analysis", *Current Issues in Tourism*, Vol. 19, No. 13, 2016, pp. 1295-1308.
- [19] A. Pierce, "Small and Medium-Sized Enterprises in Tourism Industries", SME Financing Data Initiative, 2011.
- [20] D. Buhalis and R. Law, "Progress in information technology and tourism management: 20 years on and 10 years after the Internet—The state of eTourism research", *Tourism Management*, Vol. 29, No. 4, 2008, pp. 609-623.
- [21] K. Set, "Exploring the internet Adoption on tourism small And medium Enterprises (tsmes) in malaysia", The Journal of Technology Management and Technopreneurship (JTMT), Vol. 2, No. 1, 2014, pp.71-84.
- [22] K. Bong, "Sarawak eyeing six million tourists during VMY 2014.", tourismservicesmalaysia, 2013.
- [23] Malaysia receives a record 25 million tourist arrivals last year,

  https://www.tourism.gov.my/media/view/malaysia-receives-a-record-25-million-tourist-arrivals-last-year,
  2013.
- [24] M. K. Hashim, S. Ahmad and M. Zakaria, "Internationalisation incentives and problems: insight from Malaysian SMEs", *World Review of Entrepreneurship, Management and Sustainable Development*, Vol. 6, No. 1, 2010, pp. 100-112.
- [25] K. Sin Tan, S. C. Chong, B. Lin and U. C. Eze, "Internet-based ICT adoption: evidence from Malaysian SMEs", Industrial Management & Data Systems, Vol. 109, No. 2, 2009, pp. 224-244.
- [26] K. L. Chin and E. Chang, "A sustainable ICT education ontology", in *Digital Ecosystems and Technologies Conference (DEST)*, 2011 Proceedings of the 5th IEEE International Conference on, 2011.
- [27] M. K. Hashim, Business practices in Malaysia small and medium-sized enterprises, Universiti Utara Malaysia Press, 2006.
- [28] S. S. Alam and M. K. Mohammad Noor, "ICT adoption in small and medium enterprises: An empirical evidence of service sectors in Malaysia", International Journal of Business and Management, Vol. 4, No. 2, 2009, pp. 112.
- [29] K. S. Tan, U. C. Eze and S. C. Chong, "Effects of industry type on ICT adoption among Malaysian SMEs", Journal of Supply Chain and Customer Relationship Management, 2012, pp. 1-12.
- [30] R. Law, A. Law and E. Wai, "The impact of the internet on travel agencies in Hong Kong", *Journal of Travel & Tourism Marketing*, Vol. 11, No. 3, 2001, pp. 105-126.
- [31] R. M. Y. Suraya, "Internet Diffusion and E-Business Opportunities Amongst Malaysian Travel Agencies", in *Hawaii International Conference on Business*, 2003.
- [32] V. Vrana and C. Zafiropoulos, "Tourism agents' attitudes on internet adoption: an analysis from Greece", *International Journal of Contemporary Hospitality Management*, Vol. 18, No. 7, 2006, pp. 601-608.
- [33] M. Intan Salwani, G. Marthandan, M. D. Norzaidi and S. C. Chong, "E-commerce usage and business performance in the Malaysian tourism sector: empirical analysis", *Information Management & Computer Security*, Vol. 17, No. 2, 2009, pp. 166-185.
- [34] N. H. Hashim, J. Murphy, S. Purchase and P. O'Connor, "Website and email adoption by Malaysian hotels", International Journal of Hospitality Management, Vol. 29, No. 1, 2010, pp. 194-196.
- [35] B. AL-allak, "Evaluating the Adoption and Use of Internet-based Marketing Information Systems to Improve Marketing Intelligence (The Case of Tourism SMEs in Jordan)", International Journal of Marketing Studies, Vol. 2, No. 2, 2010.

- [36] T. Garín Muñoz and T. Perez-Amaral, "Internet usage for travel and tourism. The case of Spain", in 21st European Regional ITS Conference Copenhagen, 2010.
- [37] Y.-C. Hung, Y-L. Yang, H-E. Yang and Y-H. Chuange, "Factors Affecting the Adoption of E-commerce for the Tourism Industry in Taiwan", *Asia Pacific Journal of Tourism Research*, Vol. 16, No. 1, 2011, pp. 105-119.
- [38] B. Aldebert, R. J. Dang and C. Longhi, "Innovation in the tourism industry: The case of Tourism@", *Tourism management*, Vol. 32, No. 5, 2011, pp. 1204-1213.
- [39] H. El-Gohary, "Factors affecting E-Marketing adoption and implementation in tourism firms: An empirical investigation of Egyptian small tourism organisations", Tourism management, Vol. 33, No. 5, 2012, pp. 1256-1269.
- [40] R. Hussein, C. Ennew and W. Kortam, "The Adoption of Web-Based Marketing in the Travel and Tourism Industry: An Empirical Investigation in Egypt", *Journal of Innovation Management in Small & Medium Enterprises*, 2012, pp. 1-23.
- [41] S. Dahms and A. R. Dubey, "Internet adoption in travel agents across the United Arab Emirates (UAE). Evidence from four Emirates", *Anatolia*, Vol. 26, No. 1, 2015, pp. 85-88.
- [42] M. Abou–Shouk and M. I. Eraqi, "Perceived barriers to e-commerce adoption in SMEs in developing countries: the case of travel agents in Egypt", *International Journal of Services and Operations Management*, Vol. 21, No. 3, 2015, pp. 332-353.
- [43] I. Ajzen, "The theory of planned behavior", *Organizational behavior and human decision processes*, Vol. 50, No. 2, 1991, pp. 179-211.
- [44] F. D. Davis, R. P. Bagozzi and P. R. Warshaw, "User acceptance of computer technology: a comparison of two theoretical models", *Management science*, Vol. 35, No. 8, 1989, pp. 982-1003.
- [45] G. W. Downs Jr and L. B. Mohr, "Conceptual issues in the study of innovation", *Administrative Science Ouarterly*, Vol. 21, No. 4, 1976, pp. 700-714.
- [46] G. W. Downs and L. Mohr, "Toward a theory of innovation", *Administration & Society*, Vol. 10, No. 4, 1979, pp. 379-408.
- [47] S. Taylor and P. A. Todd, "Understanding information technology usage: A test of competing models", *Information systems research*, Vol. 6, No. 2, 1995, p p. 144-176.
- [48] G. C. Moore and I. Benbasat, "Development of an instrument to measure the perceptions of adopting an information technology innovation", *Information systems research*, Vol. 2, No. 3, 1991, pp. 192-222.
- [49] R. L. Thompson, C. A. Higgins and J. M. Howell, "Personal computing: toward a conceptual model of utilization", *MIS quarterly*, Vol. 15, No. 1, 1991, pp. 125-143.
- [50] M. S. Eastin, "Diffusion of e-commerce: an analysis of the adoption of four e-commerce activities", *Telematics and Informatics*, Vol. 19, No. 3, 2002, pp. 251-267.
- [51] L. J. Cronbach, "Coefficient alpha and the internal structure of tests", Ppsychometrika, Vol. 16, No. 3, 1951, pp. 297-334.
- [52] SMECORP, "List of company", 2014.
- [53] T. A. Brown, Confirmatory factor analysis for applied research, Guilford Publications, 2015

- [54] D. T. Campbell and D. W. Fiske, "Convergent and discriminant validation by the multitrait-multimethod matrix", *Psychological bulletin*, Vol. 56, No. 2, 1959, pp. 81-105.
- [55] C. M. Ringle, et al., "SmartPLS 2.0 (beta)", 2005.
- [56] J. Henseler, C. M. Ringle and R. R. Sincovics, "The use of partial least squares path modeling in international marketing", *Advances in International Marketing (AIM)*, Vol. 20, 2009. pp. 277-320.
- [57] O. Götz, K. Liehr-Gobbers and M. Krafft, "Evaluation of structural equation models using the partial least squares (PLS) approach", *Handbook of partial least squares*, Springer, 2010, pp. 691-711.
- [58] J. F. Hair, C. M. Ringle and M. Sarsted, "PLS-SEM: Indeed a silver bullet", *Journal of Marketing Theory and Practice*, Vol. 19, No. 2, 2011, pp. 139-152.
- [59] M. Asyraf, "A Comparison Of Partial Least Square Structural Equation Modeling (PLS-SEM) and Covariance Based Structural Equation Modeling (CB-SEM) for Confirmatory Factor Analysis, *International Journal of Engineering Science and Innovative Technology (IJESIT)*, Vol. 2, No. 5, 2013, pp. 198-205.
- [60] T. Raykov, "Estimation of composite reliability for congeneric measures", *Applied Psychological Measurement*, Vol. 21, No. 2, 1997, pp. 173-184.
- [61] J. F. Hair, W. C. Black, B. J. Babin and R. E. Anderson, *Multivariate data analysis*, New Jersey: Prentice Hall, 2006.
- [62] C. Fornell and D. F. Larcker, "Evaluating structural equation models with unobservable variables and measurement error", *Journal of Marketing Research*, Vol. 18, No. 1, 1981, pp. 39-50.
- [63] J. Henseler, C. M. Ringle and P. N. Ghauri, "The use of partial least squares path modeling in international marketing", *Advances in international marketing*, Vol. 20, No. 1, 2009, pp. 277-319.